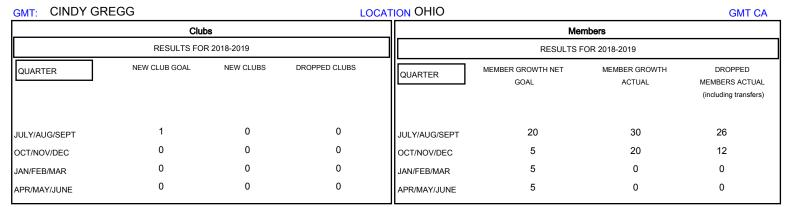
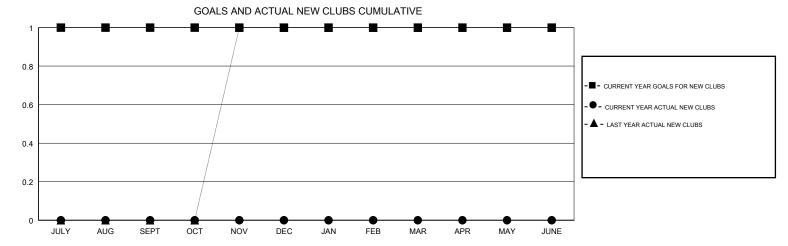


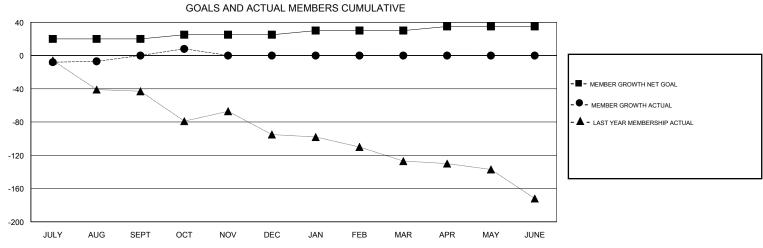
MONTHLY MEMBERSHIP PROGRESS REPORT

District 13 OH3

Results as of: 10/31/2018







DROPPED CLUBS: 0 DROPPED MEMBERS		21 CLUBS OF 56 ADDED 1 OR MORE NEW MEMBERS	GENDER DISTRIBUTION MALE 1,051 (68.51%) FEMALE 483 (31.49%) Women Percentage Fiscal Year Goal: 40%	
DECEASED	9	CLICK HERE FOR CUMULATIVE MEMBERSHIP DATA	TOTAL FAMILY UNIT MEMBERS	291
CLUB CANCELLED OTHER	0 29		FAMILY MEMBERS PAYING HALF	151
TOTAL	38			